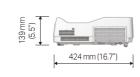
	ications								
Model name			LP-AW4001	LP-AW3001	LP-AX3001				
Display system				3LCD					
Display S	isplay Size of effective display area		0.59", aspect ra	atio 16:10	0.63", aspect ratio 4:3				
device 1	Number of pix	els	1,024,000	pixels	786,432 pixcels				
			(1,280 horizontal × 800 vertical) (1,024 horizontal × 768 vertical						
Lens 2	Zoom		Digital zoom (1.35×)						
F	Focus		Powered						
Light sour	ce		Laser diode						
Screen siz				60 ~ 130 inch					
	ut (Brightne		4,200 lm*1	3,300 lm*1	3,500 lm*1				
	atio (full whit	te / full black)		500,000 : 1*1					
Speaker			16 W × 1 mono						
Displayabl		Horizontal	15 ~ 106 kHz						
	frequency	Vertical	50 ~ 120 Hz						
Display		Computer	VGA, SVGA, XGA, WXGA, SXGA, WXGA+, WXGA++, WSXGA+, UXGA, Full HD, Mac 16'						
resolution		Video	NTSC, NTSC4.43, PAL, SECAM, PAL-M, PAL-N, PAL(60 Hz), 480i@60, 480p@60, 576i@50, 576p@50, 720p@50/60, 1080i@50/60, 1080p@50/60						
Terminals	Is HDMI IN		HDMI connector × 2 (HDMI IN 1 supports MHL input.)						
	COMPUTE	R IN 1	Mini D-sub 15-pin connector × 1						
COMPUTER IN 2 / MONITOR OUT VIDEO IN			Mini D-sub 15-pin connector × 1						
			RCA connector × 1						
AUDIO IN AUDIO OUT			3.5mm stereo mini connector × 2, RCA connector L/R × 1						
			3.5mm stereo mini connector × 1						
	CONTROL	. IN (RS-232C)	D-sub 9-pin connector × 1						
LAN			RJ-45 connector × 1						
	USB-A		USB type A × 2 (PC-LESS presentation or Wireless adapter (option))						
	USB-B		USB type B × 1 (USB Display and USB mouse control)						
Operating temperature Power requirements			0 - 40 °C*2 (The brightness of light source may be reduced automatically over 35 °C.)						
			AC 100 - 120 V (50/60 Hz), 3.7 A AC 100 - 120 V (50/60 Hz), 3.0 A AC 220 - 240 V (50/60 Hz), 1.9 A AC 220 - 240 V (50/60 Hz), 1.5 A						
Power cor	nsumption		AC 100 - 120 V: 360 W AC 100 - 120 V: 290 W AC 220 - 240 V: 350 W AC 220 - 240 V: 280 W						
Standby n	node power	consumption	Less than 0.5 W ⁺³						
Standard outside dimensions			512 mm × 155 mm × 424 mm (20.1" × 6.1" × 16.7") (Including protrusions) 506 mm × 139 mm × 424 mm (19.9" × 5.5" × 16.7") (Excluding protrusions)						
(W×H×D) Weight			Approx. 7.6 kg (16.8 lbs.) Approx. 7.6 kg (16.8 lbs.)						
Accessori	ies		Remote control with batteries, Power cord, Computer cable, Adapter cover,						
Accessories			User's manual, Security label						
Optional Filter set			UX43251						
parts	Mounting accessories		HAS-WM06 (Wall mount, supported image size: 70~110 inch)						
parto Widuriting accessories			HAS-9110 (Bracket for fixing mount)						
			HAS-304H (Long adapter for fixing mount)						
	USB wireles	ss adapter	USB-WL-5G* ⁴						
			Wired: 100BASE-TX/10BASE-T, Wireless (option): IEEE 802.11a/b/g/n/ac						

*1: When PICTURE MODE is set to DYNAMIC, and LIGHT OUTPUT is set to NORMAL 100 %. *2: 0 - 40 °C at altitude from 0 m to 1,600 m. 0 - 35 °C at altitude from 1,600 m to 3,048 m. *3: SAVING mode disables the functions of MONITOR OUT, AUDIO OUT, speaker sound, network communication, RS-232C control except POWER ON command, etc. in standby. *4: The availability of the USB-WL-5G varies depending on the country and the region.

- Compliance with EU Directive RoHS^{*1}
 ▶ Power saving mode engaged during standby
- Long Life modeNo use of mercury lamp

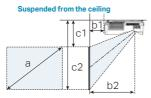
RoHS is the acronym of "Directive 2011/65/EU of the European Parliament and of the Council of 8 June 2011 on the restriction of the use of certain hazardous substances in electrical and electronic equipment.

Dimensions





Projection Distance

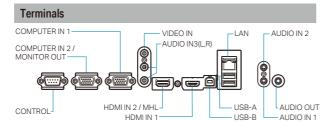


LP-AW4001, LP-AW3001

(1.280 × 800) (±8%)

Screen size	e(diagonal)	Projection distance				Screen height			
a	ì	b1		b2		c1		c2	
type (inch)	m	m	inch	m	inch	m	inch	m	inch
60	1.5	0.079	3.1	0.413	16.3	0.237	9.3	1.044	41.1
70	1.8	0.149	5.9	0.483	19.0	0.261	10.3	1.203	47.4
80	2.0	0.219	8.6	0.553	21.8	0.285	11.2	1.362	53.6
90	2.3	0.289	11.4	0.623	24.5	0.309	12.2	1.521	59.9
100	2.5	0.359	14.1	0.693	27.3	0.334	13.1	1.680	66.1
110	2.8	0.428	16.9	0.763	30.0	0.358	14.1	1.839	72.4
120	3.0	0.498	19.6	0.833	32.8	0.382	15.0	1.997	78.6
130	3.3	0.568	22.4	0.903	35.5	0.406	16.0	2.156	84.9

LP-AX3001 (1,024 × 768) (±8%)									
Screen size(diagonal) a		Projection distance				Screen height			
		b1		b2		c1		c2	
type (inch)	m	m	inch	m	inch	m	inch	m	inch
60	1.5	0.052	2.1	0.387	15.2	0.228	9.0	1.143	45.0
70	1.8	0.118	4.7	0.453	17.8	0.251	9.9	1.318	51.9
80	2.0	0.184	7.3	0.519	20.4	0.274	10.8	1.493	58.8
90	2.3	0.250	9.9	0.585	23.0	0.297	11.7	1.669	65.7
100	2.5	0.316	12.5	0.651	25.6	0.320	12.6	1.844	72.6
110	2.8	0.382	15.1	0.717	28.2	0.343	13.5	2.019	79.5
120	3.0	0.448	17.7	0.783	30.8	0.366	14.4	2.194	86.4
130	3.3	0.514	20.2	0.849	33.4	0.388	15.3	2.370	93.3



Design and specifications are subject to change without notice.

• The projected images and comparison photos in this catalog are simulations. • LCD panels, polarizers and other optical compon and cooling fans may need replacement after prolonged usage. For more details, please consult a Hitachi sales representative. • Do not use in places where there is a lot of water, dampness, steam, dust, soot or tobacco smoke. This may result in fire or malfunction. • Optical components (light source, LCD panel, polarizing plate, PBS [polarizer beam splitter]) have limited service lives. They must be repaired or replaced if they are used for a long period of time. • During use and immediately after use, do not touch anywhere near the vents as these parts are extremely hot. • Optical components other than the light source: If the projector is used for six hours or more per day, they may need to be replaced in less than a year. • LCD panel: If the projector is used continuously for six hours or more, its replacement cycle may be shortened. • Crestron® and Crestron RoomView® are registered trademarks of Crestron Electronics, Inc. in the United States and other countries. • DICOM is the registered trademark of the National Electrical Manufacturers Association for its standards publications relating to digital communications of medical information. • MHL, the MHL logo, and Mobile High-Definition Link are trademarks or registered trademarks of MHL, LLC in the United States and other countries. · HDMI, the HDMI Logo, and High-Definition Multimedia Interface are trademarks or registered trademarks of HDMI Licensing Administrator, Inc. in the United States and other countries. • All other trademarks are the properties of their respective owners

LASER RADIATION DO NOT STARE INTO BEAM CLASS 2 LASER PRODUCT Wavelength: 449-461 nm Max. Output: 36.5 mW

RAYONNEMENT LASER NE FIXEZ PAS LE FAISCEAU PRODUIT LASER DE CLASSE 2 Longueur D'onde : 449-461 nm Sortie max · 36 5 mW

請勿凝視光束 2類雷射光產品 波長: 449-461 nm 最大輸出:36.5 mW

RODUIT LASER DE CLASSE 1 ASERPRODUKT DER KLASSE



HITACHI

Hitachi Home Electronics Asia (S) Pte. Ltd. Hitachi Sales (Malaysia) Sdn. Bhd. Hitachi Sales (Thailand), Ltd. Hitachi (Hong Kong), Ltd. Hitachi Sales Corp. of Taiwar Hitachi Australia Ptv I td

Development and Manufacture : Maxell, Ltd.

Hitachi Consumer Marketing, Inc.

2420 Fenton Street, Suite 200 Chula Vista, CA 91914, U.S.A. and Canada Tel: +1-800-448-2244 www.hitachi-america.us/digitalmedia 438A Alexandra Road #01-01/02/03, Alexandra Technopark, 119967, Singapore Tel: +65-6536-2520 www.hitachiconsumer.com.sg Lot 12, Jalan Kemajuan, Bangi Industrial Estate, 43650 Bandar Baru Bangi, Selangor Darul Ehsan, Malaysia Tel: +60-3-8911-2670 www.hitachiconsumer.com.my 333, 333/1-8 Moo 13, Bangna-Trad Road km 7, Bangkaew, Bangplee, Samutprakarn 10540, Thailand Tel: +66-2335-5455 www.hitachi-th.com 18th Floor, Ever Gain Centre, 28 On Muk Street, Shatin, N.T., Hong Kong Tel: +852-2113-8883 www.hitachi-hk.com.hk 2nd Floor, No.65, Nanking East Road, Section 3, Taipei 104, Taiwan Tel: +886-2-2516-0500 www.hsct.com.tw Suite 801, Level 8, 123 Epping Road, North Ryde NSW 2113, Australia Tel: +61-2-9888-4100 www.hitachi.com.au

Hitachi Europe Ltd., Digital Media Group Consumer Affairs Department Whitebrook Park, Lower Cookham Road, Maidenhead, Berkshire, SL6 8YA, UK Tel: +44-844-481-0297 www.hitachidiqitalmedia.com http://www.hitachi.co.jp/proj/

Ultra Short Throw Laser Projector





October 2018 NM-E511 102018



High Reliability and Stability

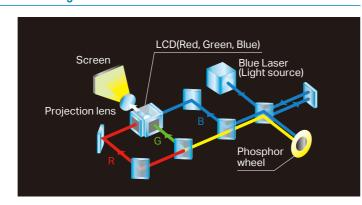
Long Life 20,000 hour Laser Light Source

Hitachi's laser light source projectors have 20,000 hours*1 of light source life. Use for 40,000 hours*1 can be achieved in LONG LIFE 2 mode. Also, users may select their desired operation mode. Furthermore, in addition to the light source, the phosphor wheel is also dust resistant, suppressing brightness level reduction by preventing dust from coming into contact with the optical parts. Users can enjoy using the projector for long periods of time while maintaining its brightness.

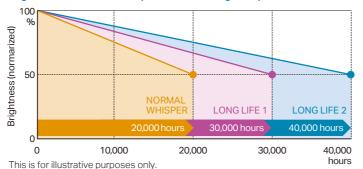
*1 For laser light source. The value is an estimate and may vary depending on the use environment or use condition.

LIGHT	ı	Brightness*2	Light			
OUTPUT	LP-AW4001	LP-AW3001	LP-AX3001	source life*3	Noise*4	
NORMAL	4,200 lm	3,300 lm	3,500 lm	20,000 hours	34 dB	
LONG LIFE 1	3,150 lm	2,470 lm	2,620 lm	30,000 hours		
LONG LIFE 2	2,100 lm	1,650 lm	1,750 lm	40,000 hours		
WHISPER	2,100 lm	1,650 lm	1,750 lm	20,000 hours	28 dB	

- *2 These are reference values and may vary depending on products.
- *3 The values are an estimate and may vary depending on the use environment or use condition.
- *4 Reference values when used in an ambient temperature of 23 °C . The noise level varies by the projector model, installation environment, and use condition.



Brightness Deterioration Comparison between Light Output Modes



High Image Quality

Wide Range of Color Reproduction

The color reproduction range is wide compared to lamp light projectors*5 and projects brilliantly colored images.

*5 Comparison with Hitachi 3,700-lumen lamp light source LCD projectors.



* The projected image is simulations.

ACCENTUALIZER and HDCR

ACCENTUALIZER makes pictures look more real by enhancing shade, sharpness, and gloss to make pictures clearer. The HDCR function corrects blurred images caused by room lighting or outside light sources, and creates an effect similar to increasing contrast resulting in clear images even in bright rooms.





*The projected images and comparison photos are simulations.

LINE UP / * Local availability may be limited.



















LP-AX3001 XGA 3,500 lm





Installability

LP-AW4001 LP-AW3001 CP-BW301WN CP-WX4022WN 69 cm 2.5 m

This figure is not drawn to sca

Reduced Glare and Shadows

These projectors feature Ultra Short Throw, for LP-AW4001 and LP-AW3001 projecting a 2.0m (80 inch) image from only 55cm (21.8 inches)*6 onto a wall or screen. The Ultra Short Throw greatly reduces glare from the projector's light source, making it easier for a teacher or presenter to see the audience. The audience also has a clearer view because the shadows of the teacher's or presenter's hands and body are minimized. The result is a better classroom or meeting room experience for everyone.

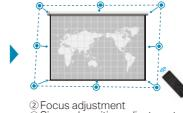
*6 The projector LP-AX3001 projects an 80 inch image from 52 cm (20.4 inches).

Powered Focus and Perfect Fit

Equipped with powered focus and Perfect Fit with which the position of four corners and four sides of a projected image can be adjusted. With the remote controller at hand, you can adjust focus and the position of an image.



① Projector installation



② Focus adjustment③ Size and position adjustments (Perfect Fit)

Large Image Size Up To 130 inches

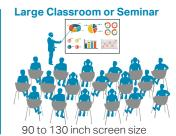
The projector can project a 60 to 130 inch image in a distance of 41 to 90 cm for LP-AW4001/LP-AW3001 (39 to 85 cm for LP-AX3001)*7 depending on your needs and setup.

*7 Distance from screen to center of projection window.

Small Classroom or Meeting



60 to 90 inch screen size

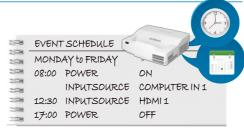


Convenient Functions

Easy Schedule Setting

You can schedule routine and special projector events, including power on, power off, input selection and other settings.

- *This function requires a coin battery for the internal clock or connecting to an SNTP server on network.
- *When STANDBY MODE is set to NETWORK (WOL) or SAVING, this function (ex. POWER ON) at standby mode will not be operated.



Wireless Dual Band Support (Option)

Provides a stable wireless network environment by supporting wireless dual band (2.4 GHz / 5 GHz).



* Dual Band may be restricted in some countries and regions.

Other Functions

Quick Start
 DICOM® Simulation Mode*8
 16W Internal Speaker
 MHL connectivity
 Smart Device Control & Monitoring
 Moderator Control Mode
 PIN lock
 Key lock

 *8 This projector is not a medical device and is not compliant to the DICOM standard, and neither the projector nor this function should be used for medical diagnosis.